Description

Reconstruction Capital II ("RC2" or the "Fund") is a closed-ended, absolute return driven investment fund, incorporated in the Cayman Islands. The fund invests in Private Equity & Listed Securities in South-East Europe. RC2 was admitted to the AIM market of the London Stock Exchange in December 2005 raising €24m initially, with two follow-on offerings in May-06 and Dec-07 raising a further €40m and €71m nt of expenses respectively. New Europe Capital Ltd (London) is the investment manager to RC2. New Europe Capital SRL (Bucharest) and New Europe Capital DOO (Belgrade) are the investment advisers to RC2.

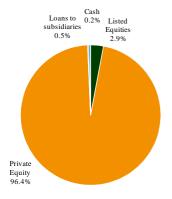


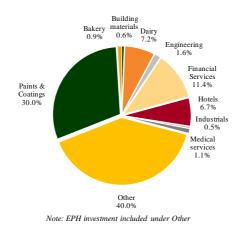
| Statistics | RC2 NAV returns | | | | | | | Share price / NAV per share (€) | | |
|----------------------------|-----------------|-----|--------|---------|--------|--------|--------|--|--|--|
| NAV per share (€) | 1.0542 | | 2007 | 2008 | 2009 | 2010 | 2011 | €1.60 | | |
| Share price (€) | 0.6950 | Jan | 4.70% | -8.27% | -5.65% | 1.36% | -0.54% | €1.50 ——NAV ——Price €1.40 per share per share | | |
| Total NAV (€ m) | 105.4 | Feb | 6.17% | -1.48% | -1.51% | 0.03% | 0.24% | €1.30 | | |
| Mk Cap (€ m) | 69.5 | Mar | 5.90% | -3.03% | 2.39% | 2.07% | 2.48% | €1.20 | | |
| # of shares (m) | 100.0 | Apr | 5.05% | -0.26% | -8.40% | 15.60% | 0.70% | €1.10 | | |
| NAV return since inception | 10.21% | May | 3.08% | 0.93% | -0.26% | -5.42% | 0.55% | €1.00 | | |
| 12-month NAV CAGR | 1.81% | Jun | 5.19% | -4.75% | 3.08% | -1.57% | 0.25% | €0.80 | | |
| NAV annualized Return* | 1.73% | Jul | 6.93% | 2.85% | 1.08% | 0.53% | 0.13% | €0.70 | | |
| NAV annualized Volatility* | 13.55% | Aug | 0.22% | -5.55% | 0.23% | 0.07% | -1.10% | €0.60 | | |
| Best month (NAV) | 15.60% | Sep | -2.50% | -8.34% | 1.20% | -0.62% | | €0.50 €0.40 | | |
| Worst month (NAV) | -10.52% | Oct | -0.69% | -10.52% | -1.79% | 0.96% | | €0.40 | | |
| # of months up (NAV) | 40 | Nov | -4.09% | 3.03% | 0.46% | -1.15% | | €0.20 | | |
| # of months down (NAV) | 28 | Dec | 2.46% | -0.60% | 1.08% | -0.06% | | 2005 | | |
| * since inception | | YTD | 36.74% | -31.43% | -8.38% | 11.07% | 2.71% | Deck April May, July May May May May May May May May May Ma | | |

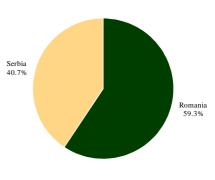
Portfolio Structure by Asset Class

Equity Portfolio Structure by Sector

Portfolio Structure by Geography







Note: EPH investment included under Serbia

Commentary

RC2 has completed the next phase of a series of transactions announced in the April 2011 Monthly Report, which has resulted in RC2's shareholding in EPH increasing from 51.6% to 52.9% over the month of August.



New Europe Capital SRL Str. Tudor Arghezi nr.21, et.6 Bucuresti - Sector 2 Tel +40 21 316 7680 bucharest@neweuropecapital.com

belgrade@neweuropecapital.com

Investment Manager

New Europe Capital Ltd